# **Unveiling the Stunning Artistry of Invincible Iron Man 2024 by David Marquez**

In the vast tapestry of Marvel Comics, few heroes have left an indelible mark on the hearts and minds of fans like Iron Man. From his humble beginnings as a brilliant but flawed industrialist to his iconic transformation into an armored protector of humanity, Tony Stark's journey has been immortalized through countless stories and artistic interpretations.



#### Invincible Iron Man (2015-2024) #4 by David Marquez

★ ★ ★ ★ 5 out of 5

Language : English

File size : 68151 KB


Print length : 21 pages

Screen Reader: Supported



Among the many talented artists who have graced the pages of Iron Man comics over the years, David Marquez stands out as a true visionary. His unique style, characterized by intricate linework, vibrant colors, and dynamic compositions, has breathed new life into the Armored Avenger. In 2024, Marquez embarked on a transformative journey with the launch of "Invincible Iron Man," a series that showcased his extraordinary artistry and elevated the character to unprecedented heights.


#### **Exploring the Intricacies of Marquez's Linework**



One of the defining characteristics of Marquez's art is his exceptional linework. Each stroke is deliberate and precise, creating a sense of depth and texture that brings Iron Man's armor to life. Marquez's masterful use of hatching and cross-hatching techniques adds a sense of depth and dimension to his characters, giving them a tangible presence on the page.

In "Invincible Iron Man," Marquez's linework shines through in every panel. Whether it's the intricate details of Iron Man's suit or the subtle expressions of his human companions, each mark contributes to the overall impact of the artwork. The result is a visual feast that immerses readers in the world of the Armored Avenger.

### **Harnessing the Power of Color and Light**

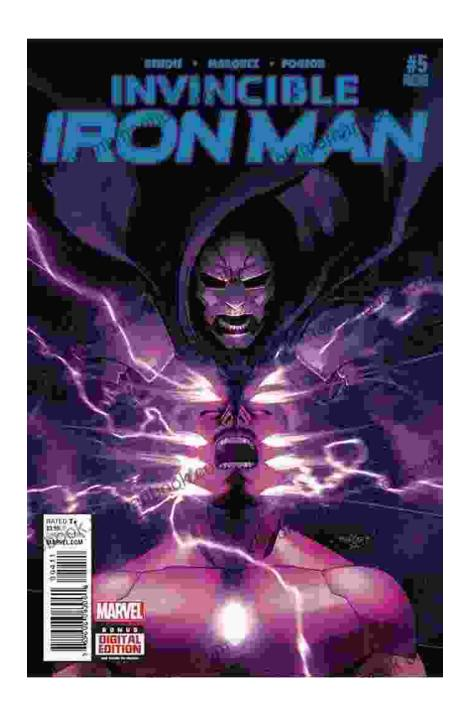


Marquez's masterful use of color and light creates a vibrant and dynamic atmosphere in this panel, accentuating the intensity of Iron Man's battle with an otherworldly adversary.

Marquez's artistry extends far beyond linework. His exceptional use of color is equally captivating, bringing a vibrant and dynamic quality to his artwork. In "Invincible Iron Man," the colors are often used to convey emotion and atmosphere. Deep, saturated hues add a sense of intensity to battle scenes, while softer, more muted tones create a sense of intimacy and vulnerability during quieter moments.

Marquez also demonstrates a remarkable understanding of light and shadow. His use of lighting effects enhances the three-dimensional quality of his characters and environments, creating a sense of depth and realism. In one particularly striking panel, Iron Man's armor is illuminated by a brilliant blue light that evokes the ethereal glow of an energy blast.

#### **Crafting Dynamic and Expressive Compositions**



Beyond linework and color, Marquez's compositions are equally impressive. He has a keen eye for creating dynamic and expressive layouts that guide readers through the story and enhance the overall impact of the narrative. In "Invincible Iron Man," Marquez's panel arrangements vary from traditional grid-based structures to more experimental and unconventional layouts.

One of the most notable aspects of Marquez's compositions is his use of perspective. In one memorable panel, Iron Man is depicted soaring through the air, his armor angled towards the reader. This dynamic perspective creates a sense of speed and movement, as if Iron Man is about to burst out of the page itself.

### The Art of Character Design and Storytelling




Marquez's character designs are a testament to his deep understanding of the Iron Man mythos. He captures the essence of the character while adding his own unique artistic flair.

In addition to his technical prowess, Marquez is also a gifted storyteller. His artwork not only depicts events but also conveys a wide range of emotions and ideas. In "Invincible Iron Man," he explores themes of identity, responsibility, and the human spirit. Through his art, Marquez invites readers to question their own beliefs and to reflect on the complexities of the human condition.

Marquez's character designs are equally impressive. His Iron Man is a muscular and imposing figure, but he also conveys a sense of vulnerability and humanity. In one poignant scene, Iron Man's helmet is removed, revealing his scarred and weary face. This moment allows readers to connect with the man beneath the armor and to understand the sacrifices he has made.

## **A Legacy of Artistic Excellence**



Invincible Iron Man 2024 is not just a comic book; it is a work of art that showcases the boundless talent of David Marquez. Through his intricate linework, vibrant colors, dynamic compositions, and exquisite character designs, Marquez has breathed new life into one of Marvel's most iconic heroes. His artwork not only entertains but also inspires, leaving a lasting impression on readers long after they have finished reading the story.


Marquez's Invincible Iron Man 2024 is a testament to the transformative power of art. It is a reminder that even the most familiar characters can be reinvigorated through the vision of a talented artist. As we look back on Marquez's remarkable contribution to the Marvel Comics universe, we can be grateful for the beauty and wonder that his artwork has brought to our lives.



#### Invincible Iron Man (2015-2024) #4 by David Marquez

★★★★★ 5 out of 5
Language : English
File size : 68151 KB
Print length : 21 pages
Screen Reader: Supported





# **How to Have Fearlessly Curious Conversations** in Dangerously Divided Times

In a world increasingly polarized by divisive rhetoric and echo chambers, it is more important than ever to engage in meaningful conversations with those who hold different...



# Few Things to Keep in Mind for a Successful Introduction Series

Writing an series can be a daunting task, but with careful planning and execution, it can also be incredibly rewarding. Here are a few things to...