
The Ultimate Easy Key for Beginners: A Comprehensive Guide to Playing the Piano with Confidence

Welcome to the world of piano playing! Whether you're a complete novice or have dabbled a bit on the keys, this comprehensive guide will take you on a journey to unlock your musical potential. Let's dive right into the easy key for beginners and master the basics with confidence.



20 Traditional Christmas Carols For Clarinet - Book 1: Easy Key Series For Beginners by Michael Shaw

★ ★ ★ ★ 4.6 out of 5 Language : English File size : 9121 KB Text-to-Speech : Enabled Screen Reader : Supported Enhanced typesetting: Enabled Word Wise : Enabled Print length : 58 pages Lending : Enabled



Getting Started: Choosing the Right Setup

Before you start tickling the ivories, it's crucial to have the right setup for learning. Consider the following:

 Piano or Keyboard: A full-size acoustic piano offers the best touch and tone, but a digital keyboard is a more affordable option for starters.

- Bench: An adjustable bench allows you to sit at the correct height and posture.
- Music Stand: This will hold your sheet music at eye level for easy reading.

Understanding Piano Basics

Let's decipher the fundamental elements of the piano:

- Keys: The black and white keys represent different notes, each with a unique pitch.
- Octaves: A set of 12 keys repeating the same notes at different pitches.
- Staff: A set of five lines and four spaces where musical notes are written.

Mastering Easy Fingerings

The secret to playing the piano lies in using the correct fingerings. Here's a simple guide:

- Right Hand: Use fingers 1, 2, 3, 4, and 5, starting with the thumb on the middle C key.
- Left Hand: Use fingers 5, 4, 3, 2, and 1, starting with the pinky finger on the F key below middle C.

Essential Reading and Rhythm

Reading Notes: Learn to identify notes on the staff, including their pitch and duration.

 Understanding Rhythm: Study the different note values and their corresponding beats.

Playing Simple Chords and Scales

Chords and scales are the building blocks of any melody. Here's how to get started:

- Chords: Start with basic chords like C major and G major.
- Scales: Practice playing the C major scale, which uses all the white keys.

Essential Techniques and Exercises

To enhance your piano skills, incorporate these techniques and exercises:

- Hand Position: Maintain a relaxed and curved hand position over the keys.
- Finger Dexterity: Perform finger exercises to improve finger independence and agility.
- Ear Training: Listen to different melodies and try to identify the notes and chords.

Troubleshooting Common Mistakes

Mistakes are part of the learning process. Here are some common pitfalls and how to avoid them:

 Tense Fingers: Relax your fingers and avoid gripping the keys too tightly.

- Incorrect Posture: Maintain a straight back and elevated wrists to prevent strain.
- Rushing Rhythm: Practice slowly and steadily until you can maintain a consistent tempo.

Tips for Consistent Practice

Regular practice is essential for progress. Follow these tips:

- Set Realistic Goals: Break down complex pieces into smaller sections and gradually increase your practice time.
- Choose Enjoyable Pieces: Select music that inspires you to practice more often.
- Make it a Habit: Dedicate a specific time each day to practice, even if it's just for 30 minutes.

Inspiration and Motivation


To stay motivated, consider the following:

- Listen to Great Pianists: Listen to recordings of famous pianists to appreciate their technique and expression.
- Attend Recitals: Experience live performances to witness the magic of the piano.
- Find a Piano Buddy: Playing with others can boost your motivation and accountability.

Congratulations on embarking on your piano journey! Remember, patience and consistent practice are key to unlocking your musical potential. With

the easy key for beginners outlined in this comprehensive guide, you're well on your way to playing the piano with confidence and joy.

Keep exploring, discovering new pieces, and embracing the beautiful world of piano music. Let your fingers dance across the keys and create melodies that fill your life with harmony.



20 Traditional Christmas Carols For Clarinet - Book 1: Easy Key Series For Beginners by Michael Shaw

4.6 out of 5

Language : English

File size : 9121 KB

Text-to-Speech : Enabled

Screen Reader : Supported

Enhanced typesetting : Enabled


Word Wise : Enabled

Print length : 58 pages

Lending



: Enabled



How to Have Fearlessly Curious Conversations in Dangerously Divided Times

In a world increasingly polarized by divisive rhetoric and echo chambers, it is more important than ever to engage in meaningful conversations with those who hold different...



Few Things to Keep in Mind for a Successful Introduction Series

Writing an series can be a daunting task, but with careful planning and execution, it can also be incredibly rewarding. Here are a few things to...